


# HOLIDAY HOME PLAY



Summer vacation is just round the corner. To keep our little ones indoors in the sweltering heat and to utilize their time with constructive and creative activities, we are sending a few assignments that would help the children get a grasp of the work done in the school.

For summer break, we have planned some activities /worksheet/project for your child to enhance his/her learning skills in a fun filled way.

#### I AM SPECIAL

Try to memorize your own address and phone number.

#### "FINE MOTOR SKILLS"

Fine motor skills are those that involve a refined use of the small muscles which control the hand, fingers and thumb.

With the development of these skills, a child is able to complete important tasks such as writing, feeding oneself, buttoning etc.

These activities gradually develop through experience and exposure to variety of activities.

To develop "fine motor skills" let your child indulge in activities like:-

Mashing potatoes


Rolling chapattis

Shelling out peas

Zipping and unzipping

Buttoning and unbuttoning

Opening and closing the bottle cap /tiffin lid



Turning the pages of a book

Squeezing bath sponges

Watering plants using spray bottle

Scribbling with thick crayons

Tear and paste etc.

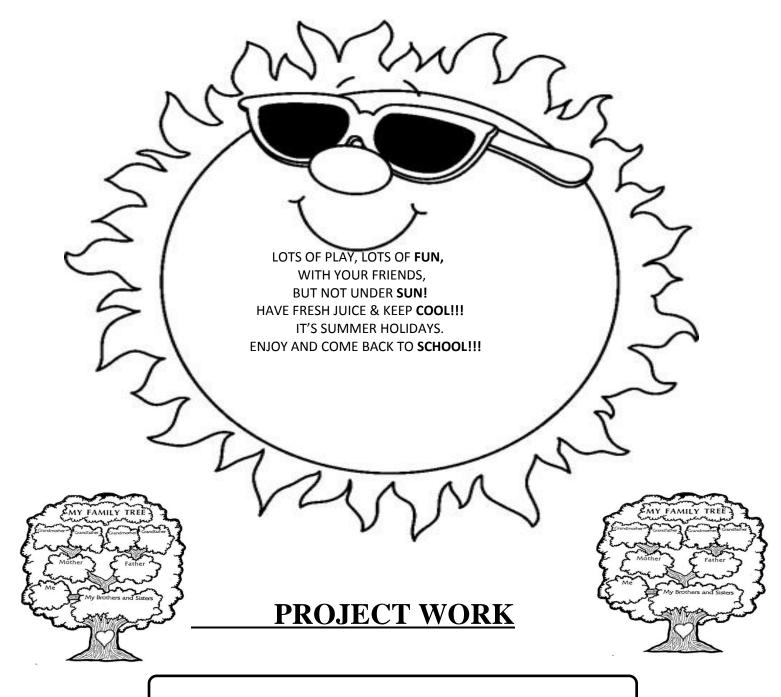


## FOR THE PARENT

As a parent it is important to invest your time with your little ones. We are sharing tips for you to make the vacation a fruitful and happy period for them.

- @ **Be a friend**: Play games with your child like-carrom, scrabble etc.
- (c) Explore Nature: Take your child for a morning walk, count trees, cars, stones, flowers etc. while going for a walk.
- ©Sharpen Memory:-Put a few things on a tray, show the tray to your child for a while and then cover the tray. Ask your child to name the objects which were in the tray. This activity will help enhancing the memory and vocabulary of your child.
- Have at least two meals together with your children.
- ②Spend time with the grandparents and let your child bond with them.
- Allow your child to play outdoors.
- 👝 Get some story books with colorful pictures for your kids.
- © Keep your child/ren away from TV, Mobiles, Computers and other electronic gadgets.

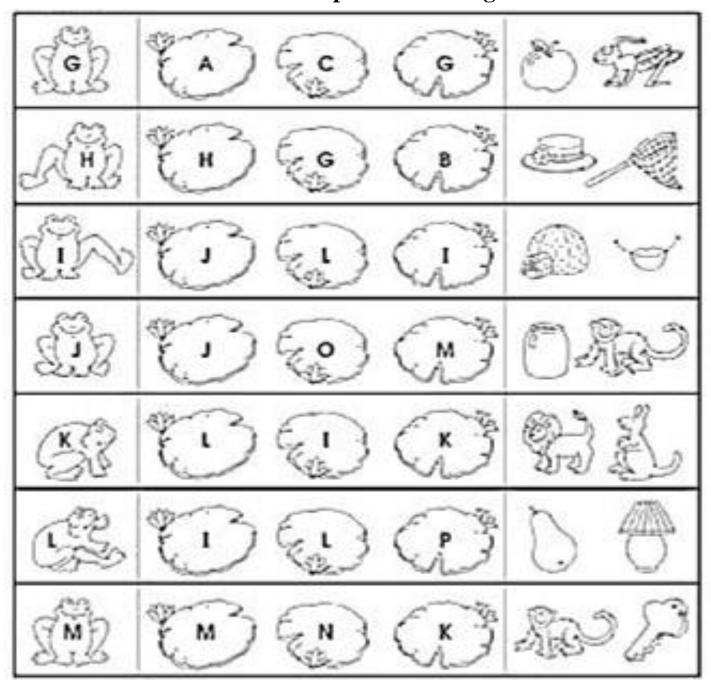




MAKE A FAMILY TREE ON A CHART


### Hop to it!

Color the lily pad with the letter that matches the frog in each row. Then circle the picture that begins with that letter.




Write the alphabet from A to Z in the boxes and colour the hoxes


Colour and count.



How many?



**Colouring numbers worksheet** 



• I am an Earth Saviour. Decorate and create a badge of an Earth Saviour.(paste it on thick paper) .



## Self Introduction

Hello! My name is \_\_\_\_\_

How old are you?

I am \_\_\_\_\_ years old.




Where are you from?

I 'm from \_\_\_\_\_

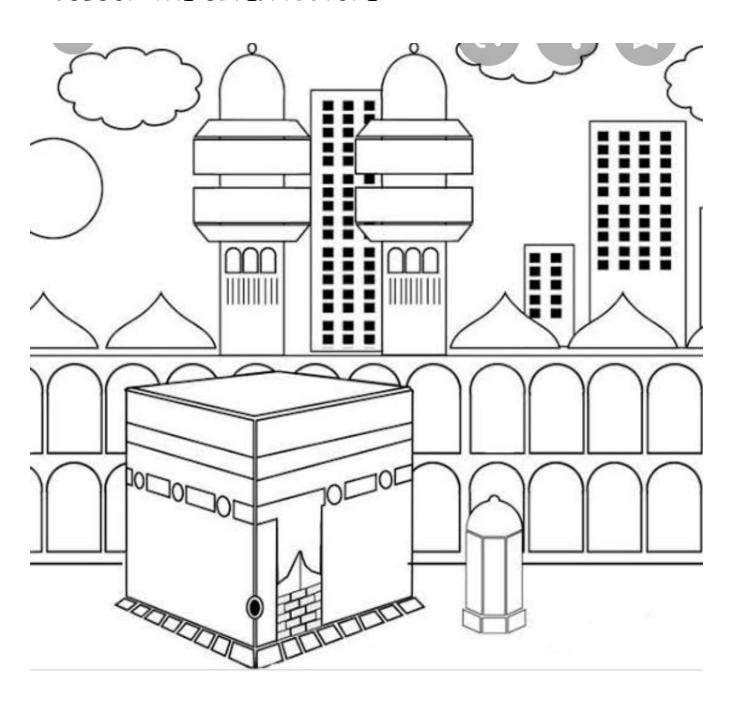


Which school do you go to?

I go to \_\_\_\_\_school



#### COLOUR THE GIVEN PICTURE



#### Recite the following every day.

#### **Duas**

- 1.Du'a on sneezing
- 2. Du'a before and after meals
- 3.Du'a before entering the washroom

#### Surahs

- 1.Surat-ul-Naas
- 2.Surat-ul-Kauther
- 3.Surat-ul-Ikhlas

#### Beautiful names of Allah

- 1.Ar-Rahmam
- 2.Ar-Raheem
- 3.Al-Malík
- 4.Al-Quddoos
- 5.As-Salaam
- 6.Al-Mumin
- 7.Al-Muhaimin
- 8.Al-Azeez
- 9.Al-Jabbar
- 10.Al-Mutakabbir





THE WONDERS OF WHERE WE ARE AND WHERE WE WILL BE,

WHAT WE DO AND WHAT WE SEE, WHAT WE FIND AND WHAT WE SEEK,

NOT EVERYONE KNOWS AND I JUST WONDER.....

MOM AND DAD COULD YOU SPEND SOME TIME WITH ME!!!!



